Operational experience with the new ATLAS HLT framework for LHC Run 3

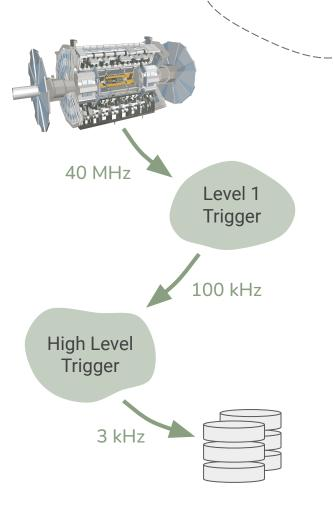
> Aleksandra Poręba (CERN / Ruprecht-Karls-Universität Heidelberg) on behalf of ATLAS Collaboration aleksandra.poreba@cern.ch



UNIVERSITÄT HEIDELBERG ZUKUNFT SEIT 1386 CHEP 2023, 08.05.2023







# Introduction

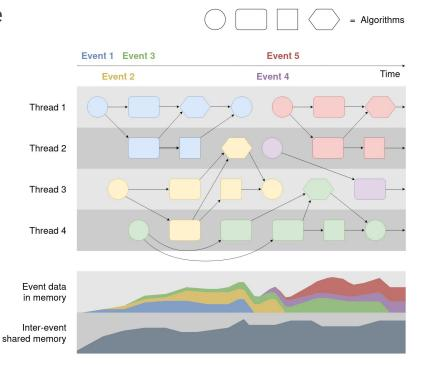
- The ATLAS High Level Trigger selects events based on
  - Detector readout
  - Level 1 Trigger decision, applying a coarse selection
- Event selection is achieved by a set of selection chains
- Early algorithms within a chain reject as many events as possible
  - More CPU-intensive algorithms are executed only on a small subset of events
- The data is processed on a computing farm with ~60,000 real CPU cores (2023)

Aleksandra Poreba (CERN / Heidelberg University)



## Run 3 Multi-Threaded HLT

- The HLT was redesigned to share the same code with offline reconstruction
  - Support the Multi-Threaded mode
  - Reduce the memory footprint of the code (not an issue for online operation)
- The upgrade benefits:
  - Simplified maintenance of the code,
  - General performance improvements,
  - Integration of computing accelerators for future running periods

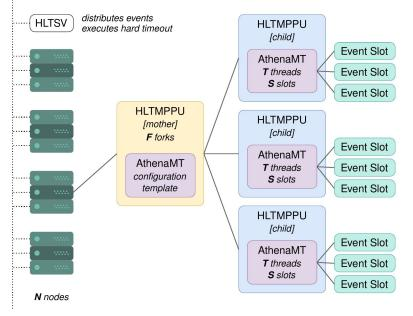


source: ATL-DAQ-SLIDE-2019-738

## Online performance

The configuration of the HLT Processing Unit and its CPU resource utilization is defined by three parameters:

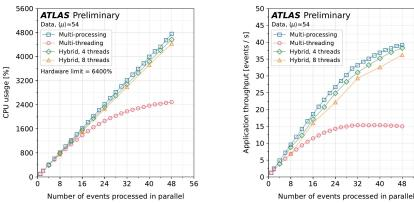
- Number of process forks
- Number of **threads** within the process
- Number of event slots defining how many events can be executed in parallel per node

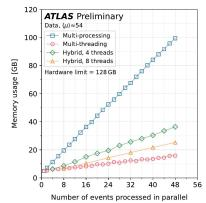


source: TriggerCoreSWPublicResults

# Online performance

- In 2022 the online event processing was maximized with a pure Multi-Processing configuration
- A pure Multi-Threaded configuration show lower throughput
  - It is still used for MC production, where memory savings are necessary
- Hybrid configurations were also considered, giving similar gains in memory usage without throughput penalty
   source: IT





#### source: TriggerCoreSWPublicResults

# Commissioning - CPUs

• HLT farm was upgraded during 2022 to consist of **AMD EPYC 7302** CPUs (sixteen real cores with two hyper-threads per core), improving the total farm performance

year	2018	2022	2023
HS06	1.2M	1.7M <sup>1</sup>	2.0M

• The upgrade process was done gradually, therefore different CPU rack configurations had to be used for the old and new types of machines

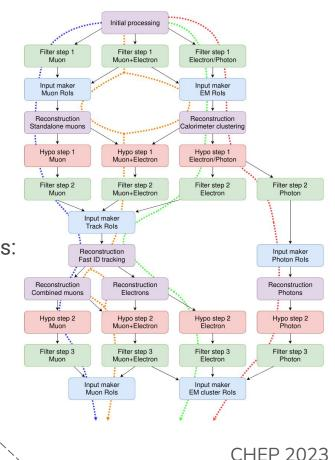
HS06

1. With 60% of racks being replaced



# **Run 3 HLT Configuration**

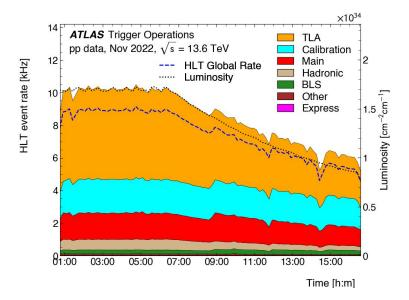
- The Run 3 HLT Control Flow is generated based on a list of algorithms organized in **steps**, performing reconstruction and selection
- The steps are combined in **chains** and are organized in a selection **menu**
- The configuration is stored in JSON blob format and can be provided **transparently** to HLT in different ways:
  - from a database,
  - from a file,
  - from a configuration in Python
  - from 'in-file meta-data' (mostly used for offline reconstruction)



# Optimizing at end-of-fill luminosity

- As the instantaneous luminosity decreases during a run, more resources (CPU, bandwidth) are available
- The prescale factors are adjusted throughout the run
  - Based on preliminary performance studies of selection's cost
  - Some of the chains are enabled only in the end of the run
- The configuration changes are visible in the recorded rates of output streams

**Prescale factor** - value associated with HLT chains and L1 items, with prescale of *n* chain will be activated in *one in n* events



source TriggerOperationPublicResults

CHFP 20

8

# Trigger configuration

- The Trigger Configurations are available on **TriggerToolWeb**, a modern web based application, which was developed for Run 3 to replace a Java application
- The application enables display, comparison and modification of the configuration, widely used during the online operation

DATABASE TRIGGERDB_RUN3 -	L1 Prescales						HLT Prescales					
SMK 2151 DISPLAY	NAME	KEY	COMMENT	USERNAME	DATE	HIDDEN	NAME	KEY	COMMENT	USERNAME	DATE	HIDDEN
NAME PhysicsP1_pp_run3_v1 L1 MENU ID 51 HLT MENU ID 85 HLT JOB OPTIONS ID 128 COMMENT PhysicsP1 SMK rel 22.0.1	Physics_pp_run3_v1	3924	Physics keys, L=20000e30	1914	24/11/2022, 14:45:56		PhysicsP1_pp_run3_v1	3643	Physics keys, L=20000e30	10.0	11/11/2022, 14:24:41	
	Physics_pp_run3_v1	3923	Physics keys, L=19000e30	1914	24/11/2022, 14:45:44		PhysicsP1_pp_run3_v1	3642	Physics keys, L=19000e30	10.0	11/11/2022, 14:24:11	
	Physics_pp_run3_v1	3922	Physics keys, L=18000e30	1944	24/11/2022, 14:45:32		PhysicsP1_pp_run3_v1	3641	Physics keys, L=18000e30	1918	11/11/2022, 14:23:40	
	Physics_pp_run3_v1	3921	Physics keys, L=17000e30	10.0	24/11/2022, 14:45:14		PhysicsP1_pp_run3_v1	3640	Physics keys, L=17000e30	16.0	11/11/2022, 14:23:07	
	Physics_pp_run3_v1	3920	Physics keys, L=16000e30	10.0	24/11/2022, 14:45:02		PhysicsP1_pp_run3_v1	3639	Physics keys, L=16000e30	1918	11/11/2022, 14:22:37	
01 MODIFICATION DATE	Physics_pp_run3_v1	3919	Physics keys, L=15000e30	100	24/11/2022, 14:44:52		PhysicsP1_pp_run3_v1	3638	Physics keys, L=15000e30	1944	11/11/2022, 14:22:05	
10/11/2022, 15:38:34 username	Physics_pp_run3_v1	3918	Physics keys, L=14000e30	194	24/11/2022, 14:44:42		PhysicsP1_pp_run3_v1	3637	Physics keys, L=14000e30	10.0	11/11/2022, 14:20:32	
	Physics_pp_run3_v1	3917	Physics keys, L=13000e30	10.0	24/11/2022, 14:44:32		PhysicsP1_pp_run3_v1	3636	Physics keys, L=13000e30	1918	11/11/2022, 14:19:49	
	Physics_pp_run3_v1	3916	Physics keys, L=12000e30	194	24/11/2022, 14:44:22		PhysicsP1_pp_run3_v1	3635	Physics keys, L=12000e30	10.0	11/11/2022, 14:19:06	
SHOW HIDDEN	Physics_pp_run3_v1	3915	Physics keys, L=11000e30	1944	24/11/2022, 14:44:12		PhysicsP1_pp_run3_v1	3634	Physics keys, L=11000e30	1910	11/11/2022, 14:18:36	
CONTACT US	Physics_pp_run3_v1	3914	Physics keys, L=10000e30	1918	24/11/2022, 14:43:51		PhysicsP1_pp_run3_v1	3633	Physics keys, L=10000e30	- 1974	11/11/2022, 14:16:57	
TriggerToolWeb v1.49	Physics_pp_run3_v1	3913	Physics keys, L=9000e30	1000	24/11/2022, 14:42:49		PhysicsP1_pp_run3_v1	3632	Physics keys, L=9000e30	1914	11/11/2022, 14:16:30	

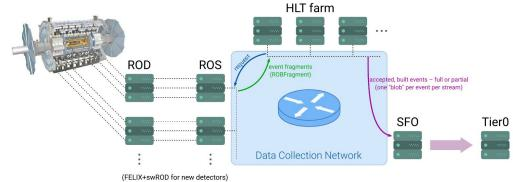
source: TriggerToolWeb

# Commissioning - Data prefetching

- Possible bottlenecks with data requests on the readout machines:
  - Too frequent requests to the readout machine
  - Delays over the network for too big data requests
- Implemented data prefetching scheme:
  - At the beginning of a selection step, an 'InputMaker algorithm' requests all necessary detector data in a Rol to perform reconstruction and to reduce the frequency of data requests

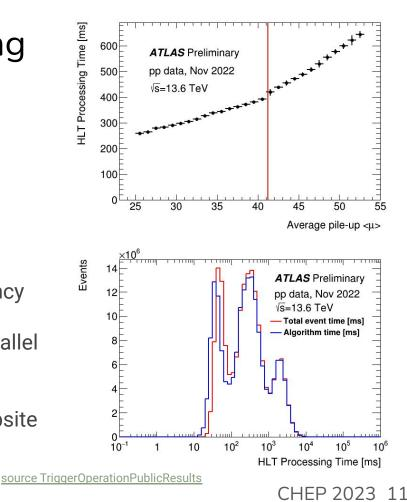
**Rol** - region in a detector where candidates for particles were identified by L1 Trigger and are passed to the HLT for reconstruction

Aleksandra Poreba (CERN / Heidelberg University)



# Online performance monitoring

- **Cost Monitoring** summarizes execution of HLT in form of csv tables and ROOT histograms
- Different monitoring levels are available including performance of:
  - Algorithms, Selection steps, Chains e.g. execution time
  - **ReadOut Systems** e.g. readout frequency or data retrieval time
- The Cost Monitoring data is collected in parallel to physics data taking
- After post-processing the results are automatically published on a dedicated website



# Trigger Rate Presenter

- Online monitoring of trigger rates allows to easily notice any performance variations during data taking
  - Occurring e.g. due to detector malfunctioning or change of beam conditions
- Trigger Rate Presenter monitoring of the current trigger rates
  along diagnostic information including:
  - memory usage
  - performance of readout systems
- Results are displayed on web-based **Grafana** dashboards
- All data is archived with the **P-BEAST** data storage service



CHEP 2023

12

source ATL-DAQ-PROC-2022-008

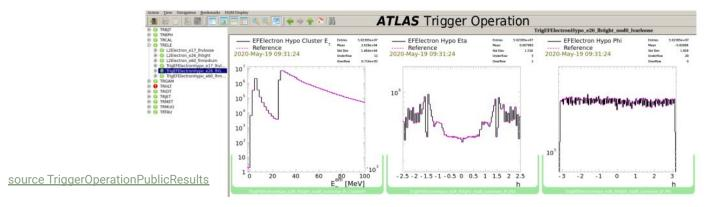
# Data Quality Monitoring

- **Data Quality Monitoring Display** (DQMD) is a display of histograms with signature physics monitoring quantities
- The histograms are compared with references and problems are flagged based on the automatic tests

CHFP 2023

13

- Available short descriptions help shifters to take appropriate action
- The list of monitored chains in DQMD is part of the Trigger Configuration



# Conclusions

- Redesign of HLT to framework to support the **Multi-Threaded** mode and to share reconstruction modules with offline
- HLT farm upgrade, increasing the performance to **2.0M HS06** (start of 2023)

CHFP 2023

- Read-Out System bottlenecks mitigated by **data prefetching** techniques
  - Will be resolved by the upgrade of the hardware done for 2023
- Available tools to assess the HLT online performance, including:
  - physics signature selection,
  - CPU resource needs
  - HLT algorithms optimization

### References and Acknowledgements

Performance of the ATLAS Trigger System in 2022 The ATLAS Collaboration (paper in preparation)

*Frameworks to monitor and predict rates and resource usage in the ATLAS High Level Trigger* Tim Martin and on behalf of the ATLAS Collaboration 2017 J. Phys.: Conf. Ser. 898 032007 DOI 10.1088/1742-6596/898/3/032007

ATLAS Operational Monitoring Data Archival and Visualization Igor Soloviev, Giuseppe Avolio, Andrei Kazymov and Matei Vasile EPJ Web Conf., 245 (2020) 01020 DOI: <u>https://doi.org/10.1051/epjconf/202024501020</u>

Operation of the ATLAS trigger system in Run 2 The ATLAS collaboration 2020 JINST 15 P10004 DOI 10.1088/1748-0221/15/10/P10004

ATLAS Experiment Trigger Operation Public Results https://twiki.cern.ch/twiki/bin/view/AtlasPublic/TriggerOperationPublicResults

ATLAS Experiment Trigger Core Software Public Results https://twiki.cern.ch/twiki/bin/view/AtlasPublic/TriggerCoreSWPublicResults

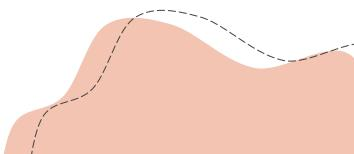
This work has been sponsored by the Wolfgang Gentner Programme of the German Federal Ministry of Education and Research (grant no. 13E18CHA)

CHEP 2023 15



# Backup slides





## Resource utilization estimations

- CPU estimations are performed in advance of deploying a new software release online
- They are scheduled for every release to assess the changes in the CPU resource utilization
- The estimations are based on a special data sample called **Enhanced Bias**, overweighted with high-pT events which are more likely selected by Trigger, compared to events in a zero bias sample
- After applying the prepared weights and reverting the bias, the conditions are comparable to online data taking and the signature rates and CPU cost of running the new software release at the HLT can be predicted

# **Technical Runs**

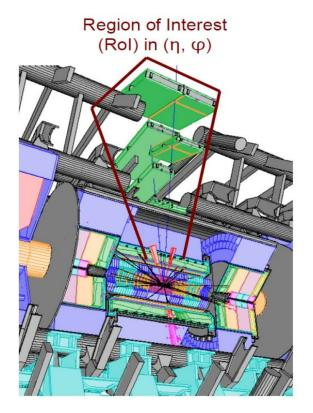
- During the commissioning the HLT software is tested in real-like conditions by executing it with preloaded data
- Tests include overnight runs to catch rare bugs, occurring only in long time running conditions, for example race conditions and to monitor the memory usage and memory leaks

## Run 2 Athena MP

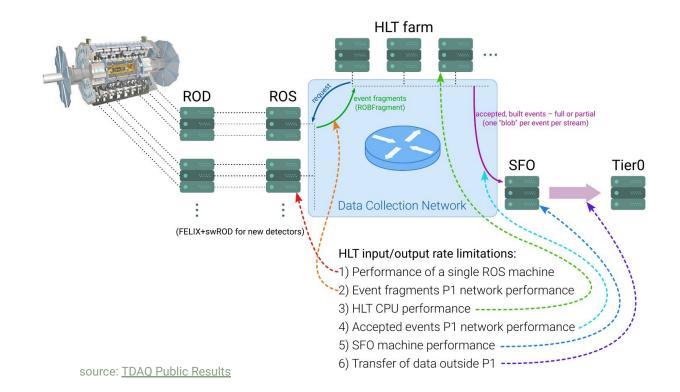
- Athena MP implemented a Multi Processing event model
- The main process is forked after initialisation, into worker processes, according to the number of events that will be processed in parallel
- Each process uses single thread, sharing the read-only memory with other workers
- Reduced memory requirements

# **Region Of Interest**

- During the online data taking in order to save the computing resources HLT algorithms reconstruct the event only in defined Regions-of-Interest (RoI)
- They are defined as regions in the detector where candidates for particles were identified by L1 Trigger and are passed to the HLT for further analysis
- During the data reprocessing (offline) the full detector coverage is used.



### Data readout bottlenecks



Aleksandra Poreba (CERN / Heidelberg University)

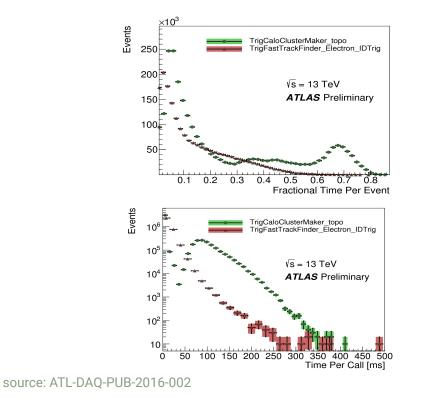
## Cost Monitoring table result example

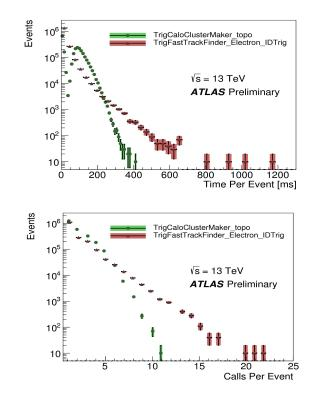
source TriggerOperationPublicResults

Chain Summary ATLAS Trigger Operations									
۵ (50	✓ ▲ Page 1	of 6 🕨 🔰		Displaying 1 to 50 of 274 items		Reprocessing of 2018 data 1			
Name	Group	Active Events	Time Per Event [ms]	Execute Rate [Hz]	Pass Fraction [%]	Calls > 1000 ms	Total Chain Time [s]	Total Chain Time [%]	Run Algs/Event
Chain 01	GroupB, GroupH, GroupM,	2.19E+08	0.4298	6.51E+04	100	0	6.13E+04	0.0268	4
Chain 02	GroupA, GroupD, GroupE, Gro	5.73E+06	8.859	1.70E+03	0	498.9	4.99E+04	0.02179	12.93
Chain 03	GroupB, GroupI, GroupM,	2.19E+08	0	6.51E+04	100	0	0	0	0
Chain 04	GroupA, GroupJ, GroupN,	1.30E+07	178.3	3.86E+03	0.9728	1.89E+03	2.31E+06	1.009	58.71
Chain 05	GroupA, GroupC, GroupG,	1.30E+07	393.3	3.86E+03	1.188	1.09E+06	5.11E+06	2.233	14.63
Chain 06	GroupA, GroupC, GroupG,	1.30E+07	337.5	3.86E+03	1.292	1.07E+06	4.39E+06	1.917	11.16
Chain 07	GroupA, GroupC, GroupG,	1.30E+07	199.1	3.86E+03	1.415	3.35E+05	2.59E+06	1.13	11.96
Chain 08	GroupA, GroupK, GroupO	1.30E+07	132.1	3.86E+03	0.7324	32.77	1.72E+06	0.7497	10
Chain 09	GroupA, GroupJ, GroupN,	1.30E+07	171.5	3.86E+03	0.9564	1.89E+03	2.22E+06	0.9707	56.39
Chain 10	GroupA, GroupC, GroupG,	1.30E+07	391.4	3.86E+03	1.468	1.10E+06	5.09E+06	2.222	14.63
Chain 11	GroupC, GroupG, GroupA,	1.30E+07	1.81E+03	3.86E+03	0.03779	8.17E+06	2.35E+07	10.26	23.86
Chain 12	GroupA, GroupJ, GroupN,	1.30E+07	237.6	3.86E+03	0.406	2.79E+05	3.08E+06	1.346	57.23
Chain 13	GroupA, GroupC, GroupG,	1.30E+07	373.3	3.86E+03	1.325	1.07E+06	4.86E+06	2.121	11.54
Chain 14	GroupC, GroupG, GroupA,	1.30E+07	1.81E+03	3.86E+03	0.02859	8.17E+06	2.35E+07	10.26	23.86
Chain 15	GroupA, GroupJ, GroupN,	1.30E+07	244.7	3.86E+03	0.4037	2.81E+05	3.17E+06	1.386	59.56

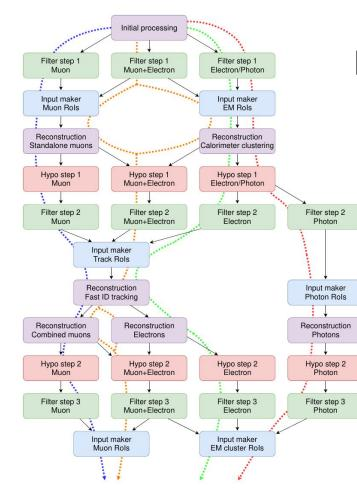
### Aleksandra Poreba (CERN / Heidelberg University)

## Cost Monitoring histogram result example (Run 2)

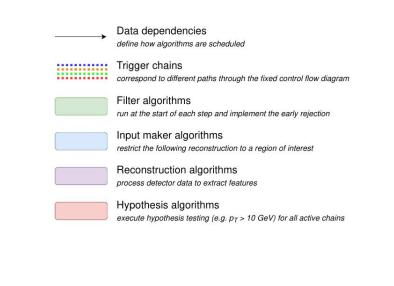




Aleksandra Poreba (CERN / Heidelberg University)



# Example HLT Control Flow Graph



source: ATL-DAQ-PROC-2019-004

### Aleksandra Poreba (CERN / Heidelberg University)